

Detector Switch

Q-9021

TYPE: IT-1189U

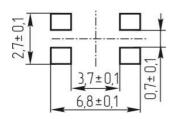
SPECIFICATIONS

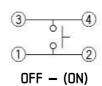
Contact Type SPST

 $\begin{array}{lll} \text{Rating} & \text{DC 12V, 50mA} \\ \text{Contacts Resistance} & 100 \text{m}\Omega \text{ Max} \\ \text{Insulation Resistance} & 100 \text{m}\Omega \text{ Min} \\ \text{Minimum Load} & \text{DC 100V} \\ \end{array}$

 $\begin{array}{ll} \mbox{Dielectric Strengths} & \mbox{AC 100V / 1 minute} \\ \mbox{Life Test} & \mbox{100 000 cycles/ minute} \\ \mbox{Operating temperature range} & \mbox{-30°C to +85°C} \end{array}$

Outline Drawing 5.5 4.7 4.7 Solution Drawing Circuitry







KBAPU

Радиодетали и электронные компоненты

111123, Москва, шоссе Энтузиастов, д31 телефон/факс: (495) 788-8899 многоканальный

e-mail: mgz@quartz1.ru

107023, Москва, ул. Буженинова, д. 16

телефон: (495) 963-6120 факс: (495) 963-4994 e-mail: <u>quartz1@quartz1.ru</u>



SOLDERING CONDITIONS

Condition for Reflow


1. Heating method

Double heating method with infrared heater.

2. Temperature measurement

Thermocouple 0.1 to 0.2 Φ CA(K) or CC(T) at solder joints (copper foil surface). A heat resisting tape should be used for fix measurement.

- 3. Temperature profile
 - (1) The above temperature shall be measured of the top of switch. There are cases where PC board's temperature greatly differs from that of the switch, depending on the material, size, thickness of PC board's and others. Care, should be taken to prevent the switch's surface temperature from exceeding 260° C.
 - (2) Soldering conditions differ depending on reflow soldering machines. Prior verification of soldering condition is highly recommended.



Manual Soldering

Items Condition
Soldering temperature 350°C max.
Duration of soldering 3s max.
Capacity of soldering iron60W max.

- 1. Consult with us for availability of TACT switch™ washing.
- 2. Prevent flux penetration from the top side of the TACT switch $^{\text{TM}}$.
- 3. Switch terminals and a PC board should not be coated with flux prior to soldering.
- 4. The second soldering should be done after the switch returns to normal temperature.

 Notes are common to this series/models.
 - This site catalog shows only outline specifications. When using the products, please obtain formal specifications for supply.
 - Please place purchase orders for taping products per minimum order unit (1 reel or a case).
 - For φ330mm diameter reel requirements, please contact us.
 - Please contact us for automotive use.



107023, Москва, ул. Буженинова, д. 16

телефон: (495) 963-6120 факс: (495) 963-4994

e-mail: quartz1@quartz1.ru

111123, Москва, шоссе Энтузиастов, д31

телефон/факс: (495) 788-8899 многоканальный

e-mail: mgz@guartz1.ru